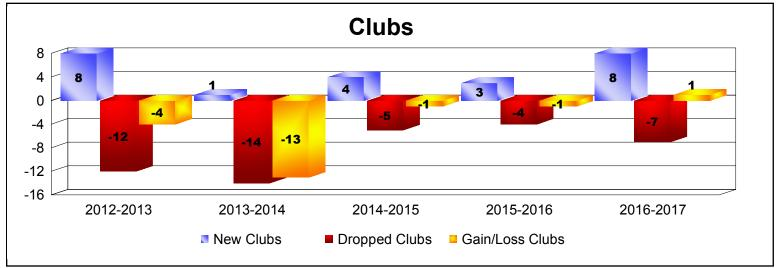
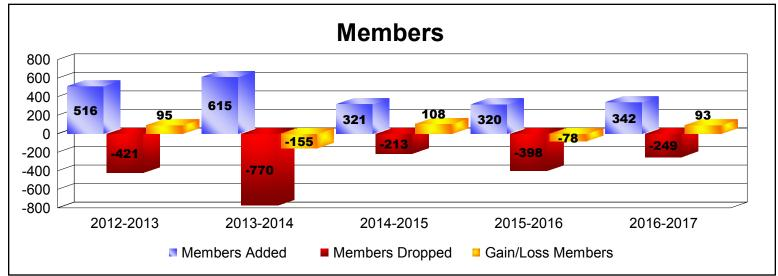
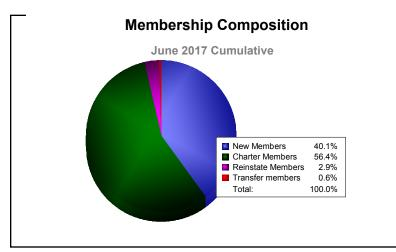
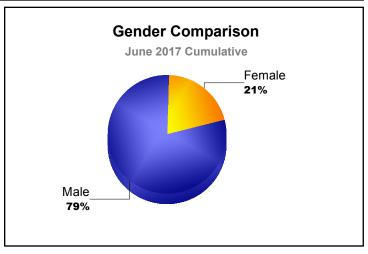
District 315B3 As of June 2017 Cumulative

Year	New Clubs	Dropped Clubs	Gain/ Loss Clubs	New Members	Charter Members	Reinstate Members	Transfer Members	Total Member Added	Total Members Dropped	Gain/ Loss Members
2012-2013	8	-12	-4	186	174	146	10	516	-421	95
2013-2014	1	-14	-13	131	348	128	8	615	-770	-155
2014-2015	4	-5	-1	132	157	31	1	321	-213	108
2015-2016	3	-4	-1	178	108	31	3	320	-398	-78
2016-2017	8	-7	1	137	193	10	2	342	-249	93
Average	5	-8	-4	153	196	69	5	423	-410	13









MBR0065 Page 1 of 1 7/21/2017 12:50:14PM